

### Two (2) identical and unaltered photos must be provided with each passport application.

It is essential that the photos provided comply with the Passport Program's photo requirements. Failure to do so may result in delayed or rejected applications.

## On May 9, 2015, two new requirements were introduced:

- Passport photos are no longer acceptable if the applicant is wearing tinted eyeglasses.
- Passport photos are only valid for six months (6) from the date they are taken.

# Examples of acceptable and unacceptable photos:



Acceptable No reflection or glare on glasses



Unacceptable Reflection or glare on glasses



Acceptable
Non-tinted eyeglasses



Unacceptable Tinted eyeglasses



Acceptable—Head covering for religious beliefs or medical reasons while showing full facial features



Unacceptable Covering nose and mouth

## Photo requirements checklist:

The following requirements must be met

- 1. The photos must be taken in person by a commercial photographer.
- 2. Photos must be taken within the last six (6) months.
- 3. The photos must be taken against a plain white or light-coloured background with enough contrast between the background, facial features and clothing, so that the applicant's features are clearly distinguishable against the background.
- 4. Applicant must show a neutral facial expression (no smiling, mouth closed) and look straight at the camera.
- 5. The photos must be clear, sharp and in focus.
- 6. The photos must show a full head without any head covering, unless it is worn for religious beliefs or medical reasons. However, the head covering must not cast shadows on the face and the full face must be clearly visible.
- 7. Glare and shadows are unacceptable. The lighting must be uniform to avoid glare or shadows across the face or shoulders, around the ears or in the background.
- 8. Photos must represent natural skin tones.
- 9. Eyes must be open and clearly visible. Photos with the red eye effect or red eye alterations are unacceptable.
- 10. Prescription eyeglasses may be worn as long as the eyes are clearly visible and there is no reflection or glare on the eyeglasses.
- 11. Sunglasses and tinted eyeglasses are unacceptable.
- 12. The length of the face on the photos from chin to crown of head (natural top of head) must be between 31 mm (1 1/4 inches) and 36 mm (1 7/16 inches).



Acceptable Uniform lighting

Unacceptable Shadow behind ears



Acceptable Neutral Expression



Unacceptable Smiling



Acceptable Neutral Expression



Unacceptable Mouth open



Acceptable—Correct childpose



Unacceptable—Hands in picture

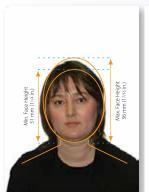
- 13. The photos must measure 50 mm X 70 mm in size (2 inches wide X  $2^{3/4}$  inches long).
- 14. The photos must show a full front view of the face and top of the shoulders squared to the camera (the image of the face and shoulders must be centered in the photo). The head must not be tilted to the side.
- 15. The two photos must be identical, unaltered and produced from a single negative or from a single electronic image file.
- 16. Either black and white or colour photos are acceptable.
- 17. The photos must be originals and not taken from an existing photo.
- 18. Photos must be printed on plain, high quality photographic paper. Any other paper is unacceptable.
- 19. The name of the photographer or studio, the complete address street name and civic number (suite number, if applicable), town, postal code, and the date the photo was taken must be provided directly on the back of one photo (see illustration below). This information should be stamped or handwritten by the photographer. Stick-on labels are unacceptable. Sufficient space must be allowed for the name of the applicant, the signature of the guarantor and the guarantor's declaration.

### Children

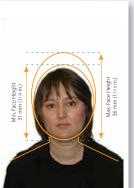
- 20. Photos must show the child's head and shoulders only. Parent's or child's hands must not appear in the photo.
- 21. The Passport Program recognizes the difficulty in obtaining a neutral expression of a newborn and will allow some minor variations.
- 22. For newborn babies, the photo may be taken while the child is sitting in a car seat, as long as a white blanket is placed over the seat behind the child's head. There must be no shadows on the face or shoulders, around the ears or in the background.

#### Photos taken outside Canada

- 23. Photos must be taken in person by a commercial photographer and they must comply with the Passport Program's specifications and requirements above.
- 24. Standard paper passport photo formats in other countries vary and may not be acceptable for Canadian passport photos, such as (2 inches x 2 inches) in the United States.



Acceptable—Height of face is correct



Unacceptable—Height of face is incorrect



Acceptable—Format



Unacceptable—Format (photo not respecting above measurements)



Acceptable—Contrast between clothes, background and face



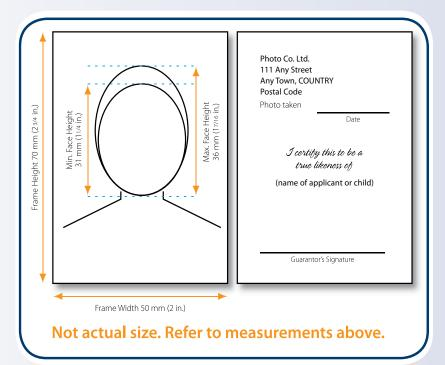
Unacceptable—No contrast between clothes, background and face



Acceptable—Face centered



Unacceptable—Head tilted to the side



Wheelchairs: Passport photos must be taken against a plain, uniform white or light-coloured background to ensure that the applicant's facial features and edges of the face are clearly visible. As such, for someone who is in a wheelchair, we recommend that the photo be taken with a plain white blanket placed over the wheelchair behind the applicant's head.

Headwear or nasal cannula: When required for medical reasons, headwear or a nasal cannula may appear in a passport photo—provided that the eyes remain clearly visible. We recommend that you include a signed explanatory letter with your application. The Passport Program may also request that you submit a letter from your doctor.

Please ensure all the Passport Program's photo requirements are met to avoid delayed or rejected applications.

For more information, visit our website at canada.ca/passport.

Canada Passport photos Professional photography: Shanghai Etimes Digital Photo studio Add:No.273,Xinbang Road,Minhang District Shanghai, China

Tel: 86 21-51983704 Phone: 86 18930039830